

Applied Human Anatomy with Lab

APK2100c | 4 Credits | Summer B 2024

Connect with HHP



@UFHHP @ufhhp



@UF_HHP
APK LinkedIn

Course Info

INSTRUCTOR Linda Nguyen, Ph.D.

Office: FLG 144

Email: linda.nguyen@ufl.edu

Preferred Method of Contact: Currently enrolled students:

please use CANVAS email

OFFICE HOURS Weekly office hours will be posted in CANVAS and students

may request meetings by appointment via CANVAS email

LECTURE MTWRF Period 1 (8:00-9:15am) / TUR L005

TIME/LOCATION

Lectures will <u>not</u> be recorded and posted by the instructor. This is not an online course nor does this course have any online components. All classes are held in-person. Students are able to record lectures while present in-class for their personal use only.

LAB TIME/LOCATION

CLASS#	LAB DAY AND MEETING TIME	LAB LOCATION
10244	TR Period 2 - 3 (9:30 AM - 12:15 PM)	FLG 107A
10246	MW Period 2 - 3 (9:30 AM - 12:15 PM)	FLG 107A
10247	MW Period 4 - 5 (12:30 PM - 3:15 PM)	FLG 107A
10248	TR Period 2 - 3 (9:30 AM - 12:15 PM)	FLG 107B
10249	MW Period 4 - 5 (12:30 PM - 3:15 PM)	FLG 107B
10251	MW Period 2 - 3 (9:30 AM - 12:15 PM)	FLG 107B

COURSE DESCRIPTION

This anatomy course will describe the human body from a systemic approach. This course covers not only gross anatomy of the body's organs and systems, but also the functionally significant microscopic/histological aspects of these structures. The following systems will be covered in this course: **integumentary**, **circulatory**, **musculoskeletal**, **respiratory**, **digestive**, **urinary**, **nervous**, **and reproductive**.

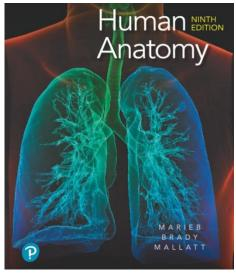
PREREQUISITE KNOWLEDGE AND SKILLS

Students must have at least a sophomore standing. There are no prerequisite courses for APK2100c; however, any previous experiences in medical terminology, physiology, physics, chemistry, and/or biology will be helpful to students.

REQUIRED AND RECOMMENDED MATERIALS

Please note that APK2100 participates in the UF All Access program to acquire course materials. Students will "Opt-In" to MasteringA&P access through a link/instructional document provided in CANVAS for a reduced price and pay for these materials through their student account. A code will be provided upon purchase and students will use this code to register for Access Pearson (found in Canvas) to access the MasteringA&P materials. A loose-leaf version print version of the textbook is available at the UF Bookstore for students who would like a physical text for the course.

If you already have a copy of the textbook, you will still need to purchase the access code that provides you access to My Lab and Mastering/MasteringA&P; there is not a way to purchase an access code without the e-textbook, these materials are bundled together.



Students must acquire the required course materials through UF All Access within two weeks of the start of the semester.

Textbook: Human Anatomy by Marieb, Wilhelm, Mallatt, 9th edition. Pearson.

Older versions of the textbook are fine, but please note that page numbers may differ.

COURSE FORMAT

Students will attend in-person lecture daily (M-F) and in-person lab twice per week. Lecture exams will be given in-class during normal class times and lab exams will be during their normal lab time. Should the schedule of the lab exams change, students will be notified in class as well as an Announcement in Canvas.

Students should read required textbook pages and print out or download PDF lecture slides <u>before</u> coming to lecture and lab.

PURPOSE OF COURSE

The purpose of this course is to introduce students to anatomy (the study of the body's structures) and to present information and engage students in a way that promotes critical and creative thinking within the context of health and movement studies. Students will be asked to not only identify important structures of the human body, but also to incorporate some of the functions of the structures and tissues so that the information can be applied to novel, clinical scenarios. This applied method of teaching anatomy is intended to enhance the long-term retention of the concepts covered and prepare students for future courses and experiences which may require health or movement-based communication and problem solving.

GENERAL EDUCATION SUBJECT AREA OBJECTIVES

Biological science courses provide instruction in the basic concepts, theories and terms of the scientific method in the context of the life sciences. Courses focus on major scientific developments and their impacts on society, science and the environment, and the relevant processes that govern biological systems. Students will

formulate empirically-testable hypotheses derived from the study of living things, apply logical reasoning skills through scientific criticism and argument, and apply techniques of discovery and critical thinking to evaluate outcomes of experiments. *The course purpose explains how these objectives will be met.*

COURSE LEARNING OBJECTIVES

The following table describes the UF General Education student learning outcomes (SLOs) and the specific course goals for APK 2100c. By the end of this course, students should be able to:

Gen Ed SLOs	APK 2100c Course Goals	Assessment Methods
Content: Demonstrate competence in the terminology, concepts, methodologies and theories used within the discipline.	 Identify and describe gross and microscopic structures of the organ systems covered. Describe the relationship between structure and function at all levels of organization (cellular, tissue, organ, system, organism). 	 Homework problems All lecture exams Lab exams 1 & 2
Communication: Communicate knowledge, ideas, and reasoning clearly and effectively in written or oral forms appropriate to the discipline.	Communicate with peers and professionals using anatomical terminology.	Oral communication assessment using anatomical models
Critical Thinking: Analyze information carefully and logically from multiple perspectives, using discipline specific methods, and develop reasoned solutions to problems.	 Predict functions of unknown body structures if given the anatomical make-up or vice-versa (predict anatomical make-up of body structures if given clues about function). Predict potential causes of disease/injury symptoms from a functional anatomy perspective. 	 Clinical scenario homework problems All lecture exams Lab Exam 1

Course & University Policies

ATTENDANCE POLICY

<u>Lecture:</u> I invite you to attend every single lecture and participate by asking and answering questions. If you do not wish to attend lecture or if you are ill, your absence will not result in a loss of points. However, excessive absence can significantly, negatively impact your performance in the class. You will be assessed on information from lectures. Additionally, it is your responsibility to get the notes you missed from lectures from classmates or from the readings.

<u>Lab:</u> Attendance will be taken in the lab every session and will count for points. Roll call will be taken by the TA at the end of lab to ensure students have not left early. A total of 50 points of the student's grade will come from lab attendance. Lab attendance points will be posted to the Canvas gradebook by the last day of regular classes (i.e. before reading days). Attend the lab section for which you are enrolled, not the one most

convenient for you on any given day. If you must miss your lab for any reason, please make arrangements with your TA to attend another lab section that week, however, you cannot make-up that week's lab attendance points.

PERSONAL CONDUCT POLICY

Students are expected to exhibit behaviors that reflect highly upon themselves and our University:

- Read and refer to the syllabus
- Arrive to lecture and lab on time (a few minutes early)
- Show respect for the authority of the course instructor and graduate TAs through politeness and use of proper titles (e.g., "Dr. Nguyen" or "Dr. N")
- Use of professional, courteous standards for all emails and discussions:
 - Descriptive subject line
 - o Address the reader using proper title and name spelling
 - o Body of the email should be concise but have sufficient detail
 - Give a respectful salutation (e.g., thank you, sincerely, respectfully)
 - No textspeak (e.g., OMG, WTH, IMO)
- No texting or checking Instagram (or the like) during class/lab instruction time
- No personal conversations during class/lab instruction time
- Adherence to the UF Student Honor Code: https://www.dso.ufl.edu/sccr/process/student-conduct-honor-code/
 - Honor code violations of any kind will not be tolerated and sanctions will be determined by the course instructor for first-time violators
 - Any use, access, or handling of technology during an exam will result in a zero on the exam <u>and</u> potential failure of the course
 - Communication between students (verbal or non-verbal, i.e. talking, whispering, nods, winks, tapping, Morse code etc.) of any kind during an exam is strictly prohibited and any violations will be reported to the SCCR
 - All allegations, regardless of the severity, will be reported to the Dean of Students Office for University-level documentation and processing
 - Any use of pre-recorded APK2100c video links from previous semesters is prohibited by anyone in this course. Any sharing or posting of lecture videos anywhere is strictly prohibited and any violation of this will be processed as an Honor code violation. Students who are aware of such sharing/posting of the lecture videos are obligated to disclose that information to their course instructor.

All UF students are bound by **The Honor Pledge** which states:

"We, the members of the University of Florida community, pledge to hold ourselves and our peers to the highest standards of honor and integrity by abiding by the Honor Code. On all work submitted for credit by students at the University of Florida, the following pledge is either required or implied: "On my honor, I have neither given nor received unauthorized aid in doing this assignment."

The Honor Code (http://www.dso.ufl.edu/sccr/process/student-conduct-honor-code/) specifies a number of behaviors that are in violation of this code and the possible sanctions. Furthermore, you are obliged to report any condition that facilitates academic misconduct to appropriate personnel. If you have any questions or concerns, please consult Dr. Nguyen or TA in this class.

EXAM MAKE-UP POLICY

Make-ups (exams or assignment extensions) will be given at the discretion of the instructor. To schedule a make-up, please fill out the **make-up exam request form** posted in CANVAS and submit it to your course instructor. Documentation will be required. Unexcused missed exams/assignment deadlines will result in a zero for that exam/assignment (this includes contacting the instructor **after the fact** if you are ill). You are absolutely **not** permitted a make-up exam for personal travel/vacations, work, or volunteering conflicts so please make your travel and scheduling arrangements accordingly; this includes requesting to take an exam early for personal travel/vacations (i.e. vacation trip to Europe and/or other exams). Additionally, many students will encounter having multiple exams in one day. This is also not a permissible reason for a make-up exam and any requests will be denied. Only if another exam is scheduled for the same time/overlaps with this course's exams will a request be considered.

A student experiencing an illness should visit the UF Student Health Care Center or their preferred healthcare provider to seek medical advice and obtain documentation. If you have an illness, family emergency or death, please contact the Dean of Students Office (www.dso.ufl.edu) and follow the DSO Care Team procedures for documentation and submission of a request for make-up assignment (https://care.dso.ufl.edu/instructor-notifications/). The DSO will contact the instructor. Do not provide any documentation to the instructor regarding illness or family emergency. This is your personal and protected information. The DSO is qualified to receive and verify the documents you provide. The instructor will follow the recommendations from the DSO.

<u>For lecture exams</u>: If a student arrives late to the exam, they will still be permitted to take the exam (without penalty) with the remaining time left as long as no other student has submitted their exam and has left. If a student is late to the exam and at least one student has already completed their exam and has left, the late-arriving student will be subjected to the policy below with a penalty deduction on their exam.

In the case that a <u>student is late, and another student has already left OR a student misses an exam</u> <u>due to an unexcused reason</u> (i.e. overslept, mixed up the exam time, etc.), the exam can be taken with <u>a 20% penalty if taken within 24 hours</u> of the original exam time or with a <u>40% penalty if taken within</u> <u>48 hours</u> of the original exam time. If a student is unable to take the exam within 48 hours of the original exam time, this will result in a <u>zero grade for that exam.</u>

<u>For lab exams:</u> Students will take their lab exam during their normally scheduled lab time. Students who do not arrive on time (i.e., 10 minutes early) or if the lab exam has already started, will be required to take a written make-up lab exam.

All make-up exams (lecture exams or lab exams) will be taken during specific designated days/times found on the Make-up Exam page in Canvas. Students will be required to fill out and select the appropriate dates and times on the Make-up Exam Request form.

Requirements for class attendance and make-up exams, assignments, and other work are consistent with the university policies that can be found at https://catalog.ufl.edu/ugrad/current/regulations/info/attendance.aspx.

ACCOMMODATING STUDENTS WITH DISABILITIES

Students requesting accommodation for disabilities must first register with the Dean of Students Office (http://www.dso.ufl.edu/drc/). DRC-registered students must request their accommodation letter to be sent to their instructors via the DRC file management system prior to submitting assignments or taking quizzes/exams. Accommodations are not retroactive, therefore, students should contact the office as soon as possible in the term for which they are seeking accommodations. Students may reach out and contact their course instructor to verify receipt of their accommodation letter.

<u>Students registered with the DRC:</u> DRC-registered students will take their <u>lecture exams</u> at the DRC, however, all <u>lab exams</u> are taken in the anatomy lab (i.e. Florida Gym), not at the DRC – thus there is no need to sign up for an exam time for lab exams. Please watch CANVAS announcements for dates/times of the accommodated lab exams. If you cannot make the posted exam time, then please contact your course instructor asap to make alternate arrangements.

I strongly recommend that you submit all <u>lecture exam</u> requests through the DRC in the first week of classes (or as soon as possible) to ensure that they are approved in a timely manner. The DRC requires all students to submit their accommodated testing requests (ATRs) at least 4 business days in advance of the exam date. The DRC is very strict with this policy and many students have been denied their testing requests when an ATR is submitted less than 4 business days in advance. The course instructor is unable to provide testing accommodations in the regular classroom and <u>should students fail to submit their accommodated testing requests (ATRs) by the appropriate time outlined by the DRC, DRC students will instead have to take the exam with the rest of the class without their accommodations.</u>

COURSE EVALUATIONS

Students are expected to provide professional and respectful feedback on the quality of instruction in this course by completing course evaluations online via GatorEvals. Guidance on how to give feedback in a professional and respectful manner is available at https://gatorevals.aa.ufl.edu/students/. Students will be notified when the evaluation period opens and can complete evaluations through the email they receive from GatorEvals, in their Canvas course menu under GatorEvals, or via https://ufl.bluera.com/ufl/. Summaries of course evaluation results are available to students at https://gatorevals.aa.ufl.edu/public-results/. Thank you for serving as a partner in this important effort.

Getting Help

HEALTH & WELLNESS

- U Matter, We Care: If you or a friend is in distress, please contact umatter@ufl.edu or 352 392-1575
- Counseling and Wellness Center: https://counseling.ufl.edu/, 352-392-1575
- Sexual Assault Recovery Services (SARS) Student Health Care Center, 392-1161
- University Police Department, 392-1111 (or 9-1-1 for emergencies) http://www.police.ufl.edu/

ACADEMIC RESOURCES

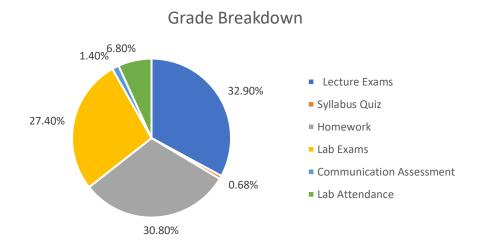
- E-learning technical support, 352-392-4357 (select opti on 2) or e-mail to Learning-support@ufl.edu. https://lss.at.ufl.edu/help.shtml
- Career Connections Center, Reitz Union, 392-1601. Career assistance and counseling. https://career.ufl.edu/
- Library Support, http://cms.uflib.ufl.edu/ask. Various ways to receive assistance with respect to using the libraries or finding resources.

- Teaching Center, Broward Hall, 392-2010 or 392-6420. General study skills and tutoring. http://teachingcenter.ufl.edu/
- Writing Studio, 302 Tigert Hall, 846-1138. Help brainstorming, formatting, and writing papers. http://writing.ufl.edu/writing-studio/
- Student Complaints On-Campus: https://sccr.dso.ufl.edu/policies/student-honor-code-student-conduct-code/ On-Line Students Complaints: https://distance.ufl.edu/student-complaint-process/

Grading

The following table outlines the point-accruing components of the course. The total points earned from each component will be summed and divided by 730.

Evaluation Components (number of each)	Points Per Component	Approximate % of Total Grade
Lecture Exams (3)	80 pts each = 240 pts	240/730 = 32.9%
Homework (3)	75 pts each = 225 pts	225/730 = 30.8%
Lab Exams (2)	100 pts each = 200 pts	200/730 = 27.4%
Communication Assessment (1)	10 pts each = 10 pts	10/730 = 1.4%
Syllabus Quiz (1)	5 pts each = 5 pts	5/730 = 0.68%
Lab Attendance	50 pts = 50 pts	50/730 = 6.8%
Extra Credit from Lab	Up to 10 points possible	
Extra Credit from Human Body Bingo	Up to 10 points possible	



Syllabus Quiz - The syllabus quiz will consist of 15 questions, ~0.33 points per question for a total of 5 points. Students will be given an unlimited number of attempts on the quiz. The quiz is based on any and all content found in this syllabus, in the Orientation module in Canvas as well as anything that is said in the instructor's introductory video (also in the Orientation module). Students must obtain a perfect score (5/5) to unlock the course material. It is recommended that students complete the quiz as soon as possible to access the material. Students that fail to complete the syllabus quiz by Exam 1, will receive a zero grade for the syllabus quiz.

Lecture Exams – All lecture exams will be taken in-person on the designated day (from the course schedule at the end of the syllabus) during class time. Each exam will consist of 50 questions, 1.6 points per question.

Questions will be multiple choice and true/false. Exams are closed book and students are not permitted access to any kind of materials or notes during these exams. Exam questions are generated by the course instructor and the focus should be given to the lectures and lecture notes and when studying (i.e. not the textbook). Students will take exams in the same room where lectures are held and will be allowed a class period (i.e. 75 minutes) to complete the exam. If you are late to an exam and the exam has already started: you will still be allowed to take the exam provided that no one has already turned in their exam and scantron and has left the room and you will only have the remaining time in the exam period to finish. If a student has already handed in their exam and has left, you will be able to take the exam, but with a penalty. Please refer to the make-up exam policy on page 5.

- Lecture exams will only assess lecture material only; there will not be any lab material/content on lecture exams.
- Labs still take place in weeks that there is a lecture exam even if your lab meets on the same day as lecture exam day.
 - Labs and lectures are separate components of the course and have their own scheduled class times.

Exam Reviews: Once lecture exam grades are posted all students are highly encouraged to come to office hours to review their exams. This will allow students to go through the questions and see their correct/incorrect answers and have any questions regarding the exam answered. An announcement on CANVAS will be made when exam reviews will start. If students are unable to attend the review sessions during office hours, students may also schedule an appointment to go over their exam in-person. You will not be allowed to review all your previous lecture exams simultaneously at the end of the semester. Students will be allowed to review their exams up until the next lecture exam (i.e. can only review Lecture Exam 1 before students take Lecture Exam 2, etc.).

Homework — Homework due dates are posted in Mastering as well as in the course schedule at the end of the syllabus. All Homework assignments will be available to students beginning the first day of the semester. Homework assignments are graded on the accuracy of your answers, NOT on completion. It will be the student's responsibility to complete the homework assignments by the listed due dates/times. Students are able to complete the homework assignments on a rolling basis, i.e. students can complete and submit answers to homework questions a few questions at a time until they complete the assignment by the deadline. Homework problems are multiple choice, true/false, fill in the blank, and matching. These questions are specific to the textbook, so that should be your primary resource for answering those questions. For the fill in the blank questions, spelling and proper tense of the word counts (i.e., if the blank is in the middle of the sentence you will be marked wrong if you capitalize the word, or, if the sentence is singular and you add an 's' at the end of your word it will also be marked incorrect because the answer should not be plural). These assignments are NOT intended to be used as the primary study tool for preparing for the exams. The function of the homework assignments is to (a) get students more familiar with the textbook, and (b) to get students eased into answering anatomy questions. It is not prudent to complete the homework at the last minute as a "practice test."

The following are specific homework grading guidelines to keep in mind:

- You may open/close an assignment as many times as you wish until it is due.
- For multiple choice and fill-in-the-blank questions, you are penalized 50% if you miss on the first attempt and 100% if you miss on the second attempt. For true/false questions, you are penalized 100% if you miss on the first attempt.
- You are penalized a small fraction for opening a hint if one is available.
- You are encouraged to complete questions as you go (i.e. complete questions as you complete each chapter on a weekly basis).

- <u>Late submissions of homework will be penalized 25% for every 24 hours after the deadline.</u> Submissions 96 hours (i.e. 4 days) after the deadline will not be accepted and will receive a zero.
 - E.g. If the deadline is on Monday at 8am EST and a student submits their Homework assignment on Monday at 8:30am EST there will be a 25% penalty.
 - o If a student submits their homework assignment late, they need to inform the instructor because the instructor needs to manually input the grades from Canvas (i.e. late grades do not get automatically synced from Pearson to the Canvas gradebook).

All homework grades are synced over to Canvas AFTER the final deadline even if a student has completed the homework assignment prior to the deadline.

Homework assignments are NOT subject to a make-up policy and students will not be given Homework assignment extensions for any reason. If a student fails to complete the homework by the established due date, it will be subjected to the late penalty outlined above. This includes if a student is ill and has medical documentation. This is because students are able to access all homework assignments at the beginning of the course, these assignments are open access (students can and use their textbook to assist them in answering the questions) and students are able to continuously open and close the homework assignment so they can complete questions a few at a time over time.

Lab Exams – Lab exams are 80 questions, 1.25pts per question. These exams are practical "bell-ringer" exams in which the student moves from station to station identifying gross anatomical structures on plastic models. These exams consist of 40 stations, 2 questions per station, and students have 40 minutes to complete the exam (i.e. one minute per station). Students will take their lab exam during their normally scheduled lab time. Students who do not arrive on time (i.e., 10 minutes early) or if the lab exam has already started, will be required to take a written make-up lab exam.

- Lab exams will only assess lab material only; there will not be any lecture material/content on lab exams
- During the weeks of a lab exam, there are no regular labs students are only responsible for attending their lab exam time they signed up for that week

Communication Assessment – Students will be assessed on their ability to effectively communicate using anatomical terminology. The communication assessment will be completed in-person with their graduate lab TA either during their designated lab time or scheduled independently with their lab TA. Students will select any lab model and orally describe the model and answer basic questions about it. A grading rubric for this assessment will be posted in CANVAS for you to use to prepare. Please work with your graduate TA (GTA) to schedule and complete this assessment. Please note, that GTAs often impose their own deadlines for the completion of communication assessment by the GTA's imposed deadline will be given a zero.

Lab Attendance – Attendance in lab will be taken by TA's at the end of lab. 50 points of the student's grade comes from attending lab. All scheduled lab meetings count, including lab review/mock exam weeks. The points earned will be calculated as a percentage of the number of labs attended:

- o If student attended 10 of 10 labs held, 50 points earned
- If student attended 9 of 10 labs held, 9/10 = 90% of 50 pts = 45 pts earned
- o If student attended 1 of 10 labs held, 1/10 = 10% of 50 pts = 5 pts earned

Lab Make-up Policy

• If a student has to miss their lab section, they need to submit a notification to their TA in the same week they were absence, along with <u>documentation</u> of their reason for the absence

- o Students with University-approved reasons for absence will be "EXCUSED" from that lab
- o To calculate the attendance grade of that student, if 10 labs were held and they had a valid reason for missing 1 lab, then their grade would be calculated out of 9 labs rather than 10. So, if they attended 8 of 10 labs with one excused and one unexcused absence...their attendance grade would be 8/9 = 89% of 50 pts = 44.5 pts earned
- Students <u>with EXCUSED absences</u> may sit in on any other lab section held that week, but they cannot get EC or attendance points for that unless it is in THEIR lab TAs section
- Students with UNEXCUSED absences may not attend alternate labs if they miss their lab section
- Students <u>with EXCUSED absences</u> should arrange to make up their extra credit quiz with their TA during their help center hours or at a time convenient for the student and TA

Extra Credit - Students can earn up to 20 points total of extra credit in this course; either through weekly extra credit quizzes in lab or from completing the Human Body Bingo activity.

<u>Weekly Extra Credit Quizzes</u> — Students can earn a total of 10 extra credit points from weekly in-lab extra credit quizzes. Students MUST arrive on time to take the EC quiz, late arriving students will NOT be allowed to take the extra credit quiz. Quiz questions are derived from the previous week's lab content. Each quiz will be 1-3 questions long and will be an image projected on the screen with structures that students need to identify by writing out the full names of those structures. Extra credit quizzes are not multiple choice (makes it easy for students to guess for points or to cheat off each other). Lab extra credit points through these weekly quizzes will be posted to the Canvas gradebook by the last day of regular classes.

If students miss a weekly EC quiz, students can still earn up to the 10 total extra credit points from lab. Up to 5 of the 15 points of extra credit can be earned for participating as a subject in an <u>approved</u> research study. Approved studies will be announced in CANVAS throughout the semester with flyers posted on a dedicated page in Canvas. Participation in a research study is NOT necessary to earn the maximum amount of extra credit (10 points). If you do participate in a research study, the study coordinator will give your name and extra credit points to Dr. Nguyen at the <u>end of the semester</u>. Students may see many flyers around campus advertising research studies and can participate in those studies but those will NOT count towards extra credit in this course. Only the studies posted in the course Canvas page in the Lab Content module are approved and count towards extra credit points for participation.

Human Body Bingo - Students can also earn up to 10 additional extra credit points through the Human Body Bingo activity. Students must download and print a copy of the Bingo card from Canvas. Students will primarily earn stamps based on the task listed in each box through either graduate TAs or undergraduate TAs in the Anatomy Help Center. Some boxes have specific deadlines and there are only one or two boxes that can be earned through your course instructor. The primary purposes of this activity are to encourage early studying in the Help Center of lab content for the lab exams and to engage with the TAs in this course. Students can earn stamps through graduate TAs or undergraduate TAs in the Anatomy Help Center while reviewing lab content. Students can earn 2 points per vertical column and up to 10 points for having all boxes on the Bingo card stamped, which is in addition to the 10 points of extra credit that students can earn through your graduate lab TA on the weekly extra credit quizzes. Students will submit their physical Bingo card to Dr. Nguyen by the stated due date on the Bingo card; no late submissions will be accepted.

All extra credit points will be uploaded to the gradebook prior to the last day of classes. Any discrepancies must be brought to the attention of <u>your TA</u> before 5pm on the last day of class.

GRADING SCALE

All grades will be posted directly into the CANVAS gradebook. Any discrepancies with points displayed in the gradebook should be pointed out to the instructor <u>before</u> the last day of class. There is no curve

for this course and final grades will not be rounded up especially since there are multiple extra credit opportunities for students. See the UF undergraduate catalog web page for information regarding current UF grading policies: www.registrar.ufl.edu/catalog/policies/regulationgrades.

Minus grades are not assigned for this course. A minimum grade of C is required for all General Education courses, such as this one. Should points need to be altered during the term (not likely, but things like hurricanes can really muck things up), these percentages will still be used to calculate grades (i.e., 90% = A).

Letter	Points Needed to Earn	Percent of Total Points Associated	GPA Impact of Each
Grade	Each Letter Grade	with Each Letter Grade	Letter Grade
А	657.0 - 730	90.00-100%	4.0
B+	635.1-656.99	87.00-89.99%	3.33
В	584.0-635.09	80.00-86.99%	3.0
C+	562.1-583.99	77.00-79.99%	2.33
С	511.0-562.09	70.00-76.99%	2.0
D+	489.1-510.99	67.00-69.99%	1.33
D	438.0-489.09	60.00-66.99%	1.0
E	≤ 437.99	0-59.99%	0

Weekly Course Schedule

CRITICAL DATES & UF OBSERVED HOLIDAYS

- July 4: Independence Day (Thursday)
- Complete list available here: https://catalog.ufl.edu/UGRD/dates-deadlines/2024-2025/#summerb24text

The following table represents current plans for the term. Any changes to this plan will be posted in CANVAS as an announcement.

Required readings for each chapter: Follow the <u>blue highlighted sections that have been specifically selected for each chapter within the e-text in Mastering</u>. You will often see an "I" or an icon associated with these highlighted sections to denote these highlights have been done by the course instructor.

Before the first day of classes: make sure to watch the welcome announcement, review the course syllabus carefully and complete the syllabus quiz.

Dates	Lecture Topic(s)	Lab Topic(s)
July 1	Ch. 1 – Introduction	Lab 1. Avial Chalatan
July 2	Ch. 2 – Cells	Lab 1: Axial Skeleton
July 3	Ch. 2 and 4 – Tissues	Lab 2: Appendicular
July 4	No class - holiday	Skeleton
July 5	Ch. 4 continued	
July 8	Ch. 5 – Integumentary System	Lab 2. Hanar Limb Musalas
July 9	Ch. 5 continued	Lab 3: Upper Limb Muscles
July 10	Ch. 6	Lab 4: Lower Limb Muscles

July 11	Ch. 6 and 9		
July 12	Ch. 9		
July 15	Lecture Exam 1 (Ch. 1, 2, 4, 5, 6 and 9)— 8:00am EST — TUR L005 HW 1 due at 8am EST (Mastering A&P)	Review and Practice Practical	
July 16	Ch. 10 – Muscle Tissue		
July 17 July 18	Ch. 10 and 11 – Muscles Ch. 11 and 12 – Intro to Nervous System	Lab Exam 1	
July 19	Ch. 12 – Intro to Nervous		
July 22	Ch. 12 and 13 – CNS	Lab 5: Joints, Skin, Eyes,	
July 23	Ch. 13 continued	Ears	
July 24	Ch. 14 - PNS	Lab 6: Nervous	
July 25	Ch. 14 and 15 - ANS	200 0. 110. 1000	
July 26	Ch. 15 continued		
July 29 July 30	Lecture Exam 2 (Ch. 10-15) – 8:00am EST – TUR L005 HW 2 due at 8:00am EST (Mastering A&P) Ch. 19 – Heart	Labs 7-8: Circulatory, Respiratory	
July 31	Ch. 20 – Blood Vessels	Labs 9-10: Digestive,	
Aug 1	Ch. 20 and 22 – Respiratory	Urinary, Reproductive	
Aug 2	Ch. 22 continued		
Aug 5	Ch. 23 – Digestive	Review and Practice	
Aug 6	Ch. 23 continued	Practical	
Aug 7	Ch. 24 – Urinary	Lob Evers 3	
Aug 8	Ch. 25 - Reproductive	Lab Exam 2	
Aug 9	Lecture Exam 3 (Ch. 19, 20, 22-25) – 8:00am EST – TUR L005 HW 3 due at 8:00am EST (Mastering A&P)		

SUCCESS AND STUDY TIPS

Study tips for Dr. Nguyen's class:

- **Read from the text BEFORE attending lecture.** Do not take notes, underline, highlight, or attempt to memorize anything...JUST READ and enjoy!
- Snow-ball the lecture notes. Begin studying lecture material immediately after the first lecture. Then, after the second lecture, begin your studies with day one lecture material. Continue this all the way up to the exam.
- If there is something in the textbook that was NOT in lectures, you are not expected to know it. There is a lot in the text that we don't have time to cover.
- **Re-write questions**. Taking complex questions and breaking them down to identify exactly what the question is REALLY asking for is very helpful. It is also very helpful to look at incorrect answer choices and identify what makes those choices wrong. Ask yourself, "How could I make that statement correct?" You can practice this with the critical thinking questions at the end of each chapter.
- **Google novel images.** For example, if there is a picture of the brainstem in your notes, Google "brainstem images" and see if you can identify the structures from the lecture.
- There are a number of miniature sized skulls (approximately the size of a marble) hidden throughout the Anatomy Help Center and Anatomy lab rooms with a number written in a Sharpie marker on the bottom. Find one and bring it to Dr. Nguyen for a prize. (some of the prize options may be useful when studying)
- **Google diseases or drug mechanisms of action**. For example, if we are studying bone tissue, Google "bone disease". Click on any link and just read a paragraph to see if you can understand based on what

you now know about bone tissue anatomy. If you don't understand it, that's okay...did you recognize any words?

- If you have a study group or a study buddy, talk through the material <u>out loud</u>.... verbalizing the information is VERY different than knowing it in your head talk in the mirror or even to your pet goldfish if you don't have a friend around
- If you are a visual learner, make a concept map.... try to see how different parts of the body relate to one another. What are similarities and differences between structures?

Success tips for Dr. Nguyen's class:

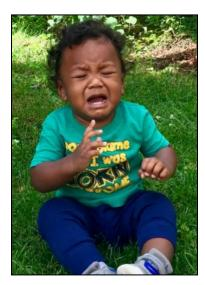
- **Do not fall behind**. This high-volume course moves at a <a href="https://www.very.mc...hish.
- <u>Stay organized</u>. Keep track of all important due dates and move through each day in a uniform manner so that you are always aware of what you have done and what is left to be completed.
- Check CANVAS announcements/emails daily...just pretend it is Instagram/social media for school. Your course instructor will post important and helpful information (such as friendly reminders of due dates) as announcements.
- **Utilize the Undergraduate Teaching Assistants (UGTAs).** These students have earned an A in the course recently and can help you with both lecture and lab.
- Have a positive attitude! THIS STUFF IS COOL!
- Come see me during office hours or make an appointment to ask any questions you have on the course material....no question is too inconsequential! Please ask questions!

Personal note from Dr. Nguyen:

If you are totally overwhelmed by the stresses of your semester and feel like you just can't handle the pressure, please contact me or someone at UF's Counseling and Wellness center (http://www.counseling.ufl.edu/cwc/Self-Help-Library.aspx). I genuinely care for my students' wellbeing. Without you, I would have no one to teach...and that's uncool. Please take care!

Preferred name:

It is important to the learning environment that you feel welcome and safe in this class, and that you are comfortable participating in class discussions and communicating with me on any issues related to the class. I would like to acknowledge your preferred name, and pronouns that reflect your identity. Please let me know how you would like to be addressed in class, if your name and pronouns are not reflected by your name on the class roster.



You may also change your "Display Name" in Canvas. Canvas uses the "Display Name" as set in myUFL. The Display Name is what you want people to see in the UF Directory, such as "Ally" instead of "Allison." To update your display name, go to one.ufl.edu, click on the dropdown at the top right, and select "Directory Profile." Click "Edit" on the right of the name panel, uncheck "Use my legal name" under "Display Name," update how you wish your name to be displayed, and click "Submit" at the bottom. This change may take up to 24 hours to appear in Canvas. This does not change your legal name for official UF records.